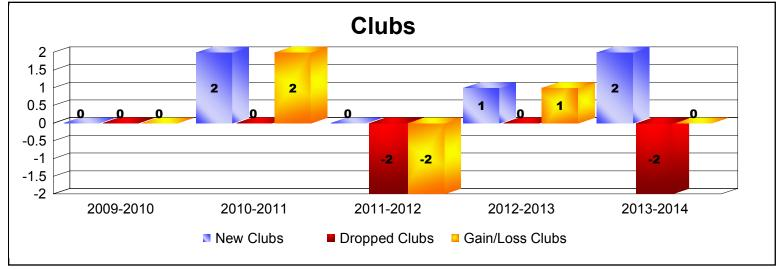
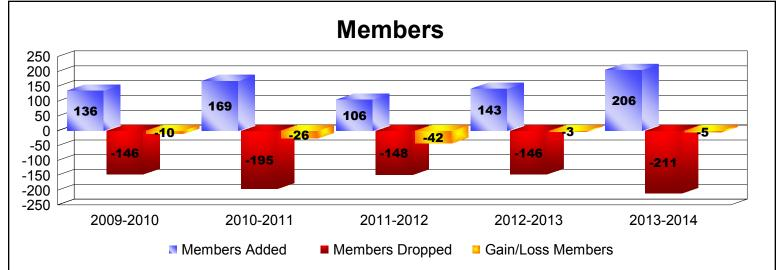
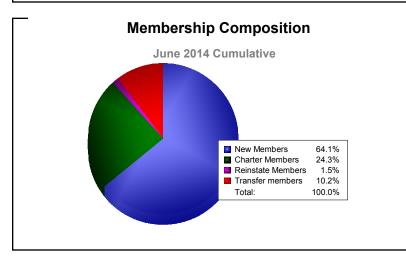
District 107 E

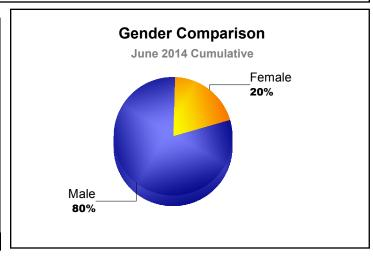
As of June 2014 Cumulative

| Year | New Clubs | Dropped Clubs | Gain/ Loss Clubs | New Members | Charter Members | Reinstate Members | Transfer Members | Total Member Added | Total Members Dropped | Gain/ Loss Members |
|-----------|--------------|------------------|------------------------|----------------|--------------------|----------------------|---------------------|--------------------------|-----------------------------|--------------------------|
| 2009-2010 | 0 | 0 | 0 | 121 | 4 | 2 | 9 | 136 | -146 | -10 |
| 2010-2011 | 2 | 0 | 2 | 116 | 44 | 2 | 7 | 169 | -195 | -26 |
| 2011-2012 | 0 | -2 | -2 | 94 | 6 | 1 | 5 | 106 | -148 | -42 |
| 2012-2013 | 1 | 0 | 1 | 111 | 26 | 1 | 5 | 143 | -146 | -3 |
| 2013-2014 | 2 | -2 | 0 | 132 | 50 | 3 | 21 | 206 | -211 | -5 |
| Average | 1 | -1 | 0 | 115 | 26 | 2 | 9 | 152 | -169 | -17 |









MBR0065 Page 1 of 1 9/2/2014 12:29:34PM